

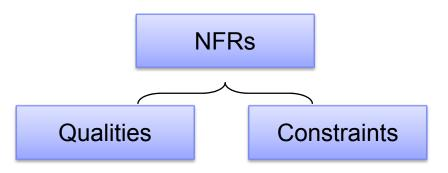
Qualities and Constraints in IT Architecture Non-Functional Requirements Examples: Availability and Performance

> Dr. Marcel Schlatter IBM Distinguished Engineer Member of the IBM Academy of Technology marcel.schlatter@ch.ibm.com



Non-functional requirements (or NFRs) define the desirable qualities of a system and the constraints within which the system must be built

- Qualities define the properties and characteristics which the delivered system should demonstrate
- Constraints are the limitations, standards and environmental factors which must be taken into account in the solution





Exercise – List Typical IT Project Constraints and NFRs

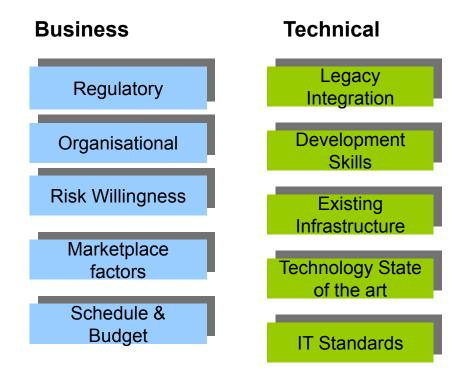
List 5-10 types of constraints and qualities you would expect a typical medium to large IT project to have

Constraints

- Business
- Technical
- Qualities
 - Runtime
 - Non-Runtime

Constraints

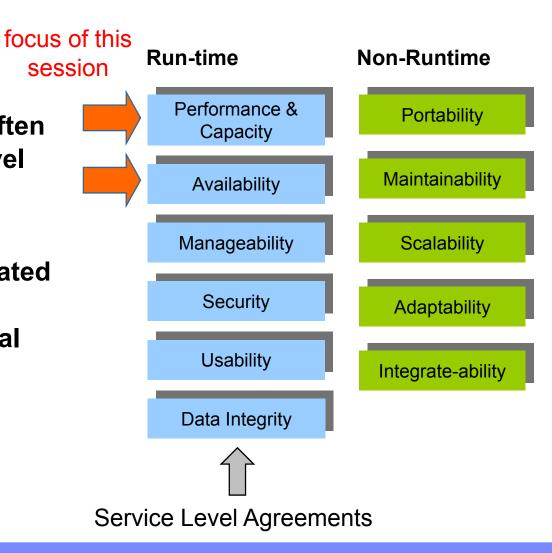
- The business aspects of the project, customer's business environment or IT organization that influence the architecture
- The technical environment and prevailing standards that the system, and the project, need to operate within





Qualities

- Runtime qualities are 'measurable' properties, often expressed as "Service Level Requirements".
- Qualities might also be related to the development, maintenance, or operational concerns that are not expressed at runtime.

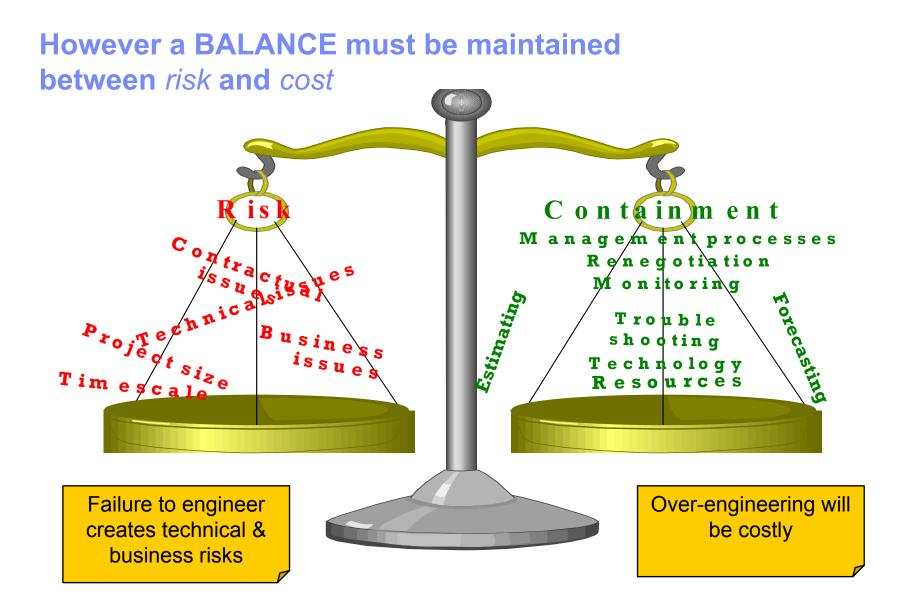




The best technique for reducing the risk of poor quality of service is to consider the qualities from the start

- Build 'quality' into the solution starting with early design
 - > Understand the risks to the project
 - Conduct quality of service engineering from the first elaboration of the architecture model
 - Set guidelines for the developers (software & infrastructure)
 - > Test the application/system at each major stage of development
 - Make sure that the live support teams will be able to manage quality
- Fix it early, and save money and problems later ...







Availability

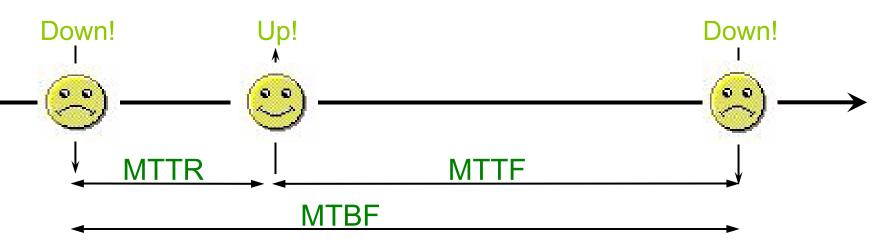


The reality of Availability is that customers directly relate it to the End User experience



The Availability of a system is a measure of its readiness for usage

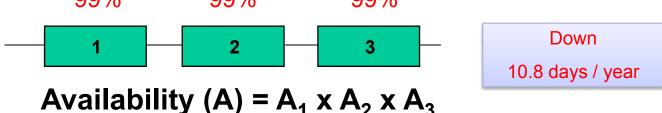
Key Availability Terms – Mean Times ...



- Mean Time to Recover (MTTR) is the typical time that it takes to recover (includes repair) a component, sub-system or a system.
- Mean Time to Failure (MTTF) is the mean time between successive failures of a given component, sub-system or system.
- Mean Time between Failure (MTBF) is the average time between successive failures of a given component, sub-system or system




One of the attributes of the design that should be understood for Availability Engineering is the effect of using components in series 99% 99% 99%



- Components connected in a chain, relying on the previous component for availability
- The total availability is always lower than the availability of the weakest link





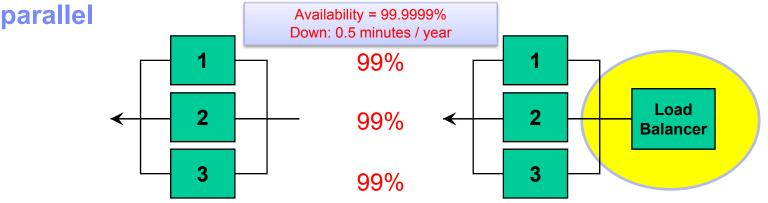


© Copyright IBM Corporation 2007

IT Architecture

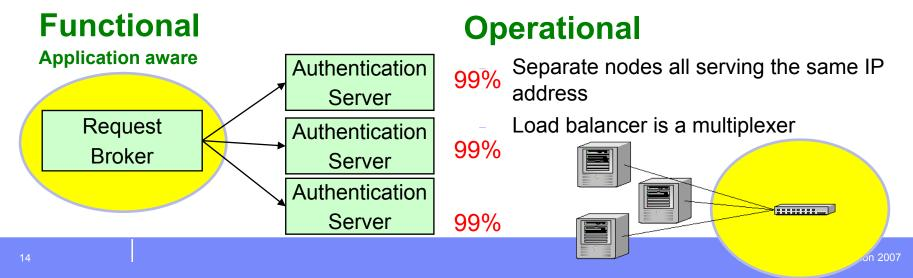


Another attribute of the design that should be understood for Availability Engineering is the effect of using components in



Availability = 1-[(1-A(1))x(1-A(2))x (1-A(3))]

- Component redundancy through duplication
- Total availability is higher than the availability of the individual links



IBM

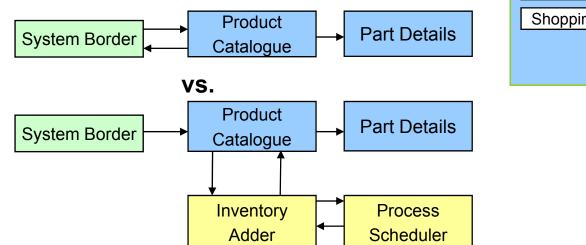
Separation of Concern is a technique that can be used to enable a loose coupling for components that provide critical services



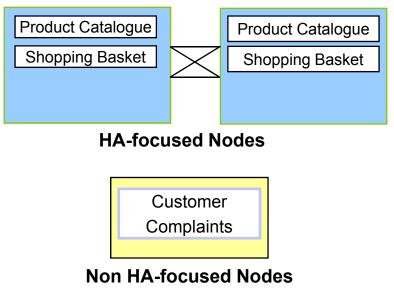
 The separation of components with regard to business importance and their availability characteristics

Functional

Loose coupling of HA Components



Operational





Fault Tolerance is a technique that can be used to enable the detection and correction of latent errors before they become effective



- Error Processing Error processing is aimed at handling errors and exceptions, wherever possible, before the occurrence of a true failure.
- Error Treatment Fault treatment is aimed at preventing previously activated faults from being reactivated.

Functional

- Use try and catch blocks throughout code
- Consider the case when "Bad Data" arrives and how to continue. E.g. put "Bad Data" in repair queues

Operational

- Achieved through duplications. For examples: Disk Mirroring, e.g. RAID^(*)
- Specialised operations staff
- Autonomic Computing mechanisms

Redundant array of inexpensive / independent disks

Availability – a final word

It is estimated that

- ~20% of your total availability is a function of your use of technology
- ~80% is a function of your people and processes

Someone may say:

- The root cause of the system outage was that firewall logs were full
- The real reason was there was insufficient process in place to monitor the logs and clear them down
- Technology and design is important, however don't assume that is your only challenge

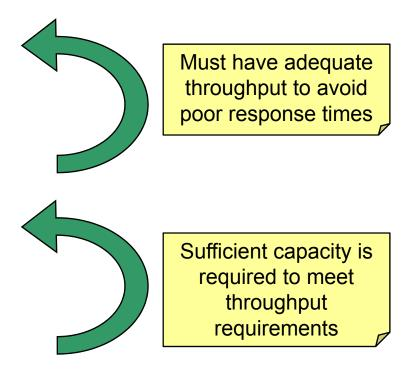


Performance



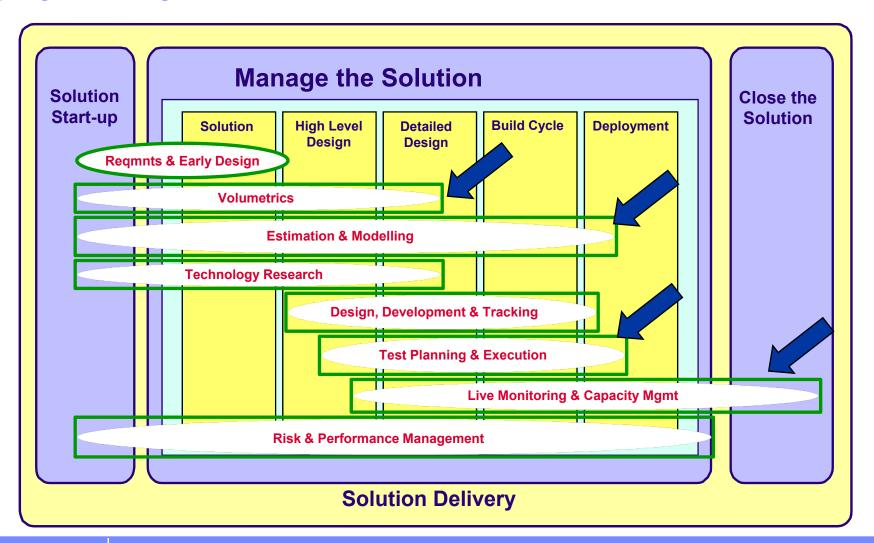
There are three main, heavily inter-related aspects of Performance to be considered

- Response Times
 - On-line response times
 - Batch run times
- Throughput
 - Transactions per second
 - Records processed per hour
- Capacity
 - Component sizing to handle load
 - Contingency and Scalability





Major activities a Performance Engineer executes across the project lifecycle



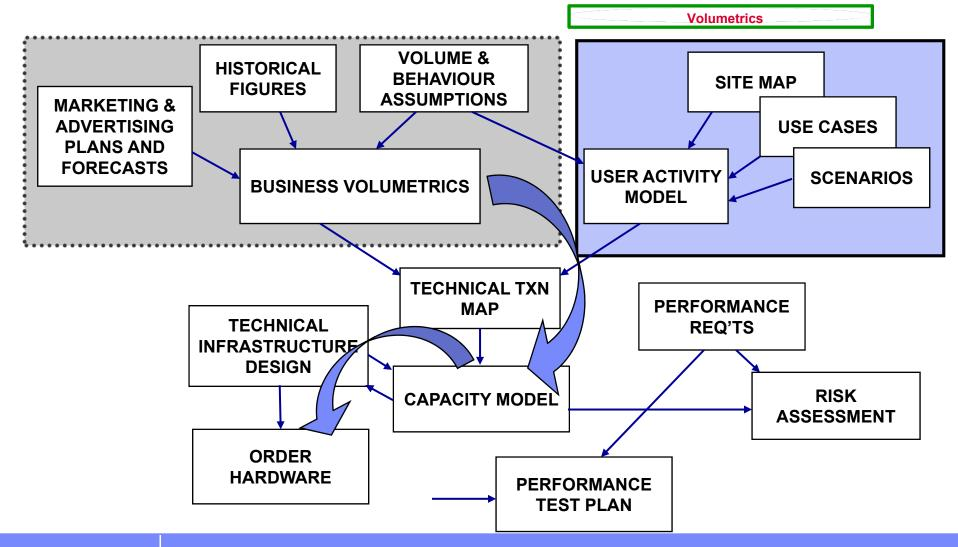
Enterprises often cannot provide detailed volumetric information – often, it has to be derived (or guessed!) Real questions IBM Performance Engineers have been asked by customers

- "We're just about to spend £20m on advertising our new brand. How many web servers do we need?" -Insurance company
- "Will this new digital audio broadcasting solution perform OK, given we don't know how we are going to use it yet?" – Public service radio broadcaster
- "How fast is the Internet?" Offshore bank

Volumetrics

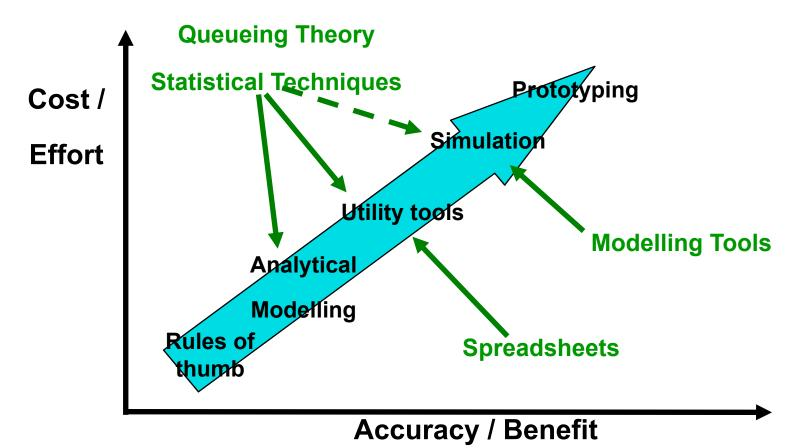


Volumetric data can be traced from various sources An example "volumes map" used on an engagement



Performance characteristics of a system can be investigated by creating a model Estimation & Modelling

 Different techniques are available different levels of effort to provide answers with different levels of reliability



Exercise - Volumetric estimation

- Shop
 - In the peak hour, on the average, every 60 seconds a new shopper arrives (random arrivals, generated by a Poisson process)
 - Average shopping time: 10 minutes (random distribution)
 - Average time at the cashier: 2 minutes (random distribution)
- Estimate the minimum number of carts the shop must have to make sure that customers almost never have to wait for a cart
- Estimate the minimum number of cashiers required to make sure that the number of customers that must wait for a cashier is almost always at most 3



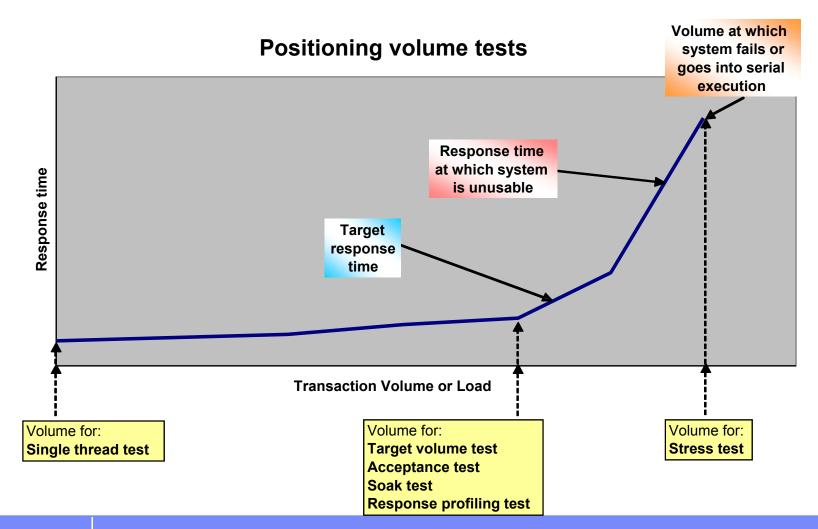


The demo uses the Ptolemy II simulation modelling tool

Open Source simulation toolkit written in Java available from http://ptolemy.eecs.berkeley.edu/pt olemyII

The model is a Discrete Event simulator. It has been extended with some custom actors (in porkbench.jar)

A range of <u>Performance Test</u> types are used for different purposes Test Planning & Execution



Live Monitoring and Capacity Planning activities aim to ensure that the system continues to meet its performance targets once in live

- Once in live, there is the possibility of collecting real performance data, such as:
 - Real business volumetrics (volumes of events, business entity volumes)
 - Technical volumetrics (transaction volumes, data sizes, ...)
 - Response times (at various tiers of the system)
 - Traffic profile information (peaks, distributions)
- Systems are subject to change from many perspectives:
 - Future business demand
 - Changes in user behavior (e.g. affecting workload mix)
 - Infrastructure change (network upgrade, hardware platform change, consolidations, ...)
 - Application change (product upgrades, replacement of middleware, new functional requirements ...)
- As with initial performance modelling, the capacity plan needs cover all resources which could cause a system to perform poorly
 - Performance bottlenecks can occur at any part of the chain
 - Incentives to ensure the system makes optimum use of the available resources
- This process starts at the design phase
 - Capacity planning will likely be the responsibility of a different group
 - The ability to record and report performance data must be considered during the design phase
 - Systems management design needs to support the capacity planning processes
 - Applications may have to be explicitly <u>instrumented</u> to record response time data





Summary of Topic

- Despite continuing advances in technology, IT Architects spend significant amounts of time engineering systems to account for Quality of Service requirements
 - In the context of often significant constraints
 - Software and infrastructure designs need to be iterated together to achieve goals
- Non-functional requirements & service levels may be contractually binding
 - Failure to achieve targets may result in financial penalties for the IT provider, and/or lost business for the customer
 - If a design cannot be established which meets requirements, this is top severity project issue
- Modelling theory, techniques and tools are available to assist with evaluating design alternatives
 - Employing them successfully requires understanding of the systems elements, management of assumptions and appropriate modelling skills
- Regardless of the quality of design, the quality of implementation must be validated through testing
 - QoS design should inform test strategy and test planning
- The effort expended should always be proportionate to the risk involved